

## $F \cap T \cap O \cap M_{\circ}$ f212

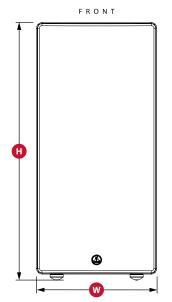
The challenges associated with designing high-output, compact subwoofer systems can be daunting. In most cases, designers sacrifice low-frequency extension or output capability in order to keep a design acceptably small.


The Fathom® subwoofers sacrifice nothing, thanks to the dynamic advantages of their proprietary JL Audio drivers. These exceptional woofers allow for a true subwoofer passband and very high output, while keeping distortion well below audible thresholds. To extract full benefit from the excursion envelope of its woofer design, each Fathom® employs an uncommonly powerful switching amplifier with a large toroidal transformer and a patented circuit, designed to enhance control and fidelity.


The compact design and conventional form factor of the Fathoms apply beautifully to most home theater applications, including built-in designs. Front-mounted controls make them comfortable to set up and adjust, while JL Audio's exclusive Automatic Room Optimization circuit makes sure that response is smooth, even in challenging rooms.

The f212's dual driver configuration and ultrapowerful amplifier deliver the highest performance of the Fathom® lineup. This subwoofer is the top choice for those seeking best-of-the-best performance in a conventional form factor.

Fathom® f212 Features:	Fathom® f212 Specifications:
Unbalanced Inputs: Stereo or Mono (two RCA jacks)	Enclosure Type: Sealed
Balanced Inputs: Stereo or Mono (two female XLR jacks)	<b>Drivers:</b> Twin 12-inch (nominal diameter)
Output To Slave: Balanced (one male XLR jack)	Frequency Response: (anechoic) 20 – 97 Hz (1.5dB)
Input Modes: Master or Slave	-3 dB at 19 Hz / 110 Hz -10 dB at 15 Hz / 157 Hz
Level Modes: Reference (fixed gain) or Variable from full mute to +15 dB over reference gain	Effective Piston Area: 168 sq. in. (0.1084 sq. m)
Power Modes: Off, On or Automatic Signal-Sensing	Effective Displacement: 574 cu. in. (9.4 liters)
Light Modes: Off, On or Dim	Amplifier Power: 3000 watts RMS short-term
Low Pass Filter Mode: Off, 12 dB per octave or 24 dB per octave	Dimensions* (H x W x D): 31.96 in. x 14.92 in. x 20.39 in. 812 mm x 379 mm x 518 mm
Low Pass Filter Crossover Frequency: Variable from 30 Hz – 130 Hz	Net Weight: 220 lbs. (100 kg)
Polarity: 0 or 180 degrees	Cabinet Finish: High-Gloss Black
Phase: Variable from 0 – 280 degrees	Built in USA with imported and domestic components
E.L.F. Trim: Variable from –12 dB to +3 dB at 25 Hz	
Automatic Room Optimization (A.R.O.): with included, laboratory-grade calibration microphone, defeatable	







 $\hbox{*All height dimensions include feet, depth dimensions include grilles.}\\$ 



"JL Audio", "Ahead of the Curve", "Gotham", "Fathom" and the JL Audio logo are registered trademarks of JL Audio, Inc.

©2013 JL Audio, Inc. • U.S. PATENTS: #5,734,734 #5,949,898 #6,118,884 #6,229,902 #6,243,479 #6,294,959 #6,501,844 #6,496,590 #6,441,685 #5,687,247 #6,219,431 #6,625,292 #D472,891 #D480,709 Other U.S. & Foreign patents pending. Due to our policy of continuous product development, all specifications are subject to change without notice.

